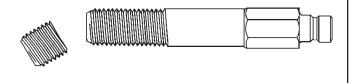
Extended Brass Plugs

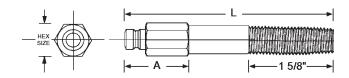
Designed to eliminate the installation problems of soldering, welding, etc. of connector plugs to steel pipe nipples. Once installed, the advantages of flush mounted mold connector plugs are many. Sealing surfaces of plugs are protected, while handling and storage of the mold is made easier.

- Length Adjustments are Easy With A Pre-cut Thread System
- 1-piece Construction for Fast Assembly, Positive Removal
- Available in Brass, Stainless, or Plated Steel
- Compatible with All Major Mold Connection Systems
- End Threads Tapered for Standard NPT Pipe Assembly

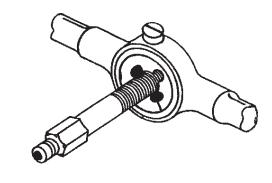
Length Adjustments & Installation

1. When special length adjustments are required, simply cut piece to length and chamfer end.

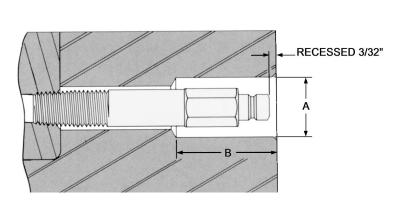




2. Turn into standard pipe threading die to re-taper threads.



3. At assembly, the tapered brass threads provide a dependable leak-proof seal. With one-piece construction, removability is always guaranteed.



EXTENSION SERIES	"A"	"B"		
250	3/4"	1"		
251	7/8"	1 ¹ /4"		
252	1"	1 ¹ /2"		
253	1 ¹ /8"	1 ¹ /2"		
350	1"	1 ¹ /4"		
351	1"	1 ¹ /4"		
352	1"	1 ¹ /2"		
353	1 ¹ /8"	1 ¹ /2"		
354	1 ¹ /2"	1 ³ /4"		
553	1 ³ /8"	1 ⁵ /8"		
554	1 ¹ /2"	1 ³ /4"		



7925 N. Clinton St., Fort Wayne, IN 46825 USA • Web: www.servicesforplastics.com • E-mail: sales@servicesforplastics.com Toll Free Phone: 800-627-1033 • Fax: 800-482-4059 • Local Phone: 260-482-9211 • Fax: 260-483-8139

Extended Brass Plugs

200 Series				300 Series				500 Series								
											Ē		ן			
1/4" Hole (Actual Size)					2/0" Lisis (Astual Size)					1/2" Hole (Actual Size)						
				PRICE	3/8" Hole (Actual Size)				HEX PRICE							
PART NO.	"L"	SIZE	"A"	EACH	PART NO.	"L"	SIZE	"A"	EACH	PART NO.	"L"	SIZE	"A"	EACH		
	1/16" F	Pipe Siz	е			1/16" F	Pipe Siz	9		1/16" Pipe Size						
PSE-250X2.5	21⁄2"	3/8"	11/16"		PSE-350X2.5	21⁄2"	9/16"	7/8"								
PSE-250X4	4"	3/8"	13/16"		PSE-350X4	4"	9/16"	1"		Available on request.						
PSE-250X5.5	5½"	3/8"	13/16"		PSE-350X5.5	5½"	9/16"	1"		Available on request.						
PSE-250X7	7"	3/8"	13/16"		PSE-350X7	7"	9/16"	1"								
1/8" Pipe Size1/8" Pipe Size1/8" Pipe Size																
PSE-251X2.5	21⁄2"	7/16"	11/16"		PSE-351X2.5	21⁄2"	9/16"	7/8"								
PSE-251X4	4"	7/16"	1"	Call for Pricing 800-627-1033	PSE-351X4	4"	9/16"	1"	Call for 800-62							
PSE-251X5.5	5½"	7/16"	1"	° ≣	PSE-351X5.5	5½"	9/16"	1"	00 all							
PSE-251X7	7"	7/16"	1"	62 for	PSE-351X7	7"	9/16"	1"	-62	Au	ailahla	on requ	ast			
PSE-251X8.5	81⁄2"	7/16"	1"	7- P	PSE-351X8.5	81⁄2"	9/16"	1"	Pricing	Available on request.						
PSE-251X10	10"	7/16"	1"	10 rici	PSE-351X10	10"	9/16"	1"	ric 10							
PSE-251X11.5	11½"	7/16"	1"	33 0	PSE-351X11.5	11½"	9/16"	1"	ing C							
PSE-251X13	13"	7/16"	1"		PSE-351X13	13"	9/16"	1"								
	1/4" P	ipe Size	e			1/4" P	ipe Size				1/4" P	ipe Size	÷			
PSE-252X2.5	21⁄2"	9/16"	7/8"		PSE-352X2.5	21⁄2"	9/16"	7/8"								
PSE-252X4	4"	9/16"	11⁄4"	∞ C	PSE-352X4	4"	9/16"	1¼"	Call 800							
PSE-252X5.5	5½"	9/16"	11⁄4"	00 all	PSE-352X5.5	5½"	9/16"	11⁄4"	° ≣							
PSE-252X7	7"	9/16"	11⁄4"	Call for I 800-627	PSE-352X7	7"	9/16"	11⁄4"	Call for 800-62	A 11.1.1	ailahla					
PSE-252X8.5	81⁄2"	9/16"	11⁄4"	27- 17-	PSE-352X8.5	81⁄2"	9/16"	1¼"	7 P	Available on request.						
PSE-252X10	10"	9/16"	1¼"	Pricing	PSE-352X10	10"	9/16"	1¼"	Pricing 7-1033							
PSE-252X11.5	11½"	9/16"	11⁄4"	ing CCC	PSE-352X11.5	11½"	9/16"	11⁄4"	ng 33							
PSE-252X13	13"	9/16"	1¼"		PSE-352X13	13"	9/16"	1¼"								
3/8" Pipe Size 3/8"											3/8" P	ipe Size	;			
PSE-253X2.5	21⁄2"	11/16"	1"		PSE-353X2.5	21⁄2"	11/16"	1"		PSE-553X2.5	21⁄2"	13/16"	1 ¹ /8"			
PSE-253X4	4"	11/16"	1¼"	800	PSE-353X4	4"	11/16"	1¼"	0 m	PSE-553X4	4"	13/16"	1 ³ /8"	800		
PSE-253X5.5	5½"	11/16"	11⁄4"	00 ≣	PSE-353X5.5	5½"	11/16"	1¼"	20. ⊇O	PSE-553X5.5	5½"	13/16"	1 ³ /8"	,≡ 10,		
PSE-253X7	7"	11/16"	1¼"	Call for I 800-627	PSE-353X7	7"	11/16"	1¼"	Call for Pricing 800-627-1033	PSE-553X7	7"	13/16"	1 ³ /8"	Call for Pricing 800-627-1033		
PSE-253X8.5	81⁄2"	11/16"	1¼"	r Pricing 27-1033	PSE-353X8.5	81⁄2"	11/16"	1¼"	r P 27-	PSE-553X8.5	8½"	13/16"	1 ³ /8"	7- P		
PSE-253X10	10"	11/16"	1¼"	10	PSE-353X10	10"	11/16"	1¼"	-10	PSE-553X10	10"	13/16"	1 ³ /8"	10 10		
PSE-253X11.5	11½"	11/16"	11⁄4"	ing 33	PSE-353X11.5	11½"	11/16"	1¼"	in: C	PSE-553X11.5	11½"	13/16"	1 ³ /8"	ng 33		
PSE-253X13	13"	11/16"	11⁄4"		PSE-353X13	13"	11/16"	1¼"		PSE-553X13	13"	13/16"	1 ³ /8"			
	1/2" P	ipe Size	e		1/2" Pipe Size				1/2" Pipe Size							
						21⁄2"	7/8"	1 ¹ /8"		PSE-554X2.5	21⁄2"	7/8"	1 ¹ /8"			
					PSE-354X2.5 PSE-354X4	4"	7/8"	1½"	8 C	PSE-554X4	4"	7/8"	11⁄2"	0 <u></u>		
					PSE-354X5.5	5½"	7/8"	1½"	00 àll	PSE-554X5.5	5½"	7/8"	1½"	Call for 800-627		
					PSE-354X7	7"	7/8"	1½"	-62	PSE-554X7	7"	7/8"	1½"	-62		
Available on request.				PSE-354X8.5	81⁄2"	7/8"	11⁄2"	Call for Pr 800-627-	PSE-554X8.5	8½"	7/8"	1½"	r P 27-			
			PSE-354X10	10"	7/8"	11/2"	Pricing	PSE-554X10	10"	7/8"	11/2"	ric -10				
			ļ	PSE-354X11.5	11½"	7/8"	1½"	O D PSE-554X11.5 111/2"			7/8"	1½"	<u> </u>			
				PSE-354X13	13"	7/8"	1½"	ωQ	PSE-554X13	13"	7/8"	1½"	0.0			
L										L		-				



7925 N. Clinton St., Fort Wayne, IN 46825 USA • Web: www.servicesforplastics.com • E-mail: sales@servicesforplastics.com Toll Free Phone: 800-627-1033 • Fax: 800-482-4059 • Local Phone: 260-482-9211 • Fax: 260-483-8139